# **ZANEEN**®

## **MAGIQ 4 CELL KORONA TRIMLESS**

A35133		-	-	-	
base number	Color	Finishes	Finish	Reflector	
	Temperature	(Diamond)	Ontions	Ontions	

 ${\it 1. To \ build \ a \ product \ code \ in \ our \ configurator \ select \ the \ specify \ button \ on}}$ the base model # product page

2. To build a manual product code on this datasheet choose from the options listed below in blue font and add the suffix to the base model #

### **GENERAL**

Series: Magiq	
Subseries: Magiq 4 Cell Korona	
Brand: Prolicht	
Division: Architectural	
Mounting Type: Trimless	
Mounting Location: Ceiling	
Subcategory: Downlight	

Division: Architectural	
Mounting Type: Trimless	
Mounting Location: Ceiling	
Subcategory: Downlight	
PHYSICAL	
Shape: Rectangle	
Length (mm): 135	
.ength (in): 5 <sup>5</sup> /₁6	
Vidth (mm): 35	
Width (in): 1 <sup>3</sup> / <sub>8</sub>	
Height (mm): 65	
Height (in): 2 <sup>9</sup> / <sub>16</sub>	
Ceiling Thickness (mm): 12.5	
Ceiling Thickness (in): 1/2	
Min. Recessing Depth (mm): 100	
Min. Recessing Depth (in): 3 15/16	
ight Distribution: Downlight	
Veight (kg): 0.401	
Weight (lbs): 0.88	
Fixture Finish: SSR / BKV / CWI / CRY / HAB / UFT / ITA / RUA / FTG / N .OD / PUS / FRO / FUP / KIA / POP / BLS / SPG / MEY / GOH / GUM / C	,

COM / ABZ / JAG / OBR / MOS / ROR

Holder Finish: WHI / BLK

Fixture Material: Aluminum Die Cast

Cut-out Measurements: 142mm / 5 9/16" x 42mm / 1 5/8"

Upon Request: Unique Ceiling Thickness

### **ELECTRICAL**

Lamp Type: LED (Zhaga Standard)
Input Wattage (W): 14.3
Total Output Wattage (W): 13.3
Dimming: Tri-Mode (Non-Dimming and Phase Dimming (120Vac only) and 0-10V Dimming)
Driver Included: No
Driver Location: Recessed Housing
Driver Type: Constant Current - Universal
Driver Class: Class 2
Housing: See components
Input Voltage (V): 120 - 277
Constant Current (MA): 1050

### LED

Number of LEDs: 4

Color Temperature (°K): 2700 / 3000 / 3500 / 4000 Max. Delivered Lumen (lm): 750 / 850 / 862 / 880

CRI: >90 CRI

Lamp Life (hrs): 50000

Upon Request: Special Color Temperature

### OPTICAL

Reflector°: 8 / 14 / 34

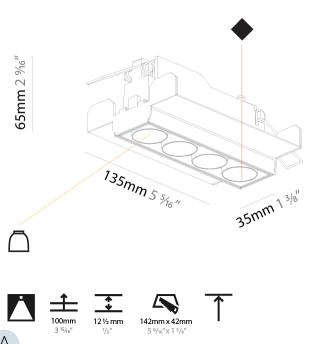
Upon Request: Special Beam Angles

### **RATINGS AND CERTIFICATIONS**

Sartified By in SA Sortified to JUL and ESA-Standard www.zaneen.com

PROJECT	
ТҮРЕ	
SPECIFIER	
QUANTITY	
DATE	





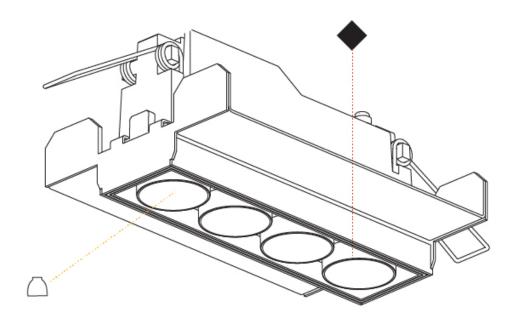
Page 1/16



# **MAGIQ 4 CELL KORONA TRIMLESS**

A35133-

PROJECT		
TYPE		
SPECIFIER		
QUANTITY		
DATE		





# ZANEEN

# **MAGIQ 8 CELL KORONA TRIMLESS**

A35136				
base number	Color	Finishes	Reflector	

1.To build a product code in our configurator select the specify button on the base model # product page

2. To build a manual product code on this datasheet choose from the options listed below in blue font and add the suffix to the base model #

#### **GENERAL**

Series: Magiq	
Subseries: Magiq 8 Cell Korona	
Brand: Prolicht	
Division: Architectural	
Mounting Type: Trimless	
Mounting Location: Ceiling	
Subcategory: Downlight	

LOD / PUS / FRO / FUP / KIA / POP / BLS / SPG / MEY / GOH / GUM / CHC /	Brand: Prolicht
Mounting Location: Ceiling Subcategory: Downlight  PHYSICAL  Shape: Rectangle  Length (mm): 267  Length (in): 10 ½  Width (mm): 35  Width (in): 1 ½  Height (mm): 65  Height (in): 2 ¾  Ceiling Thickness (mm): 12.5  Ceiling Thickness (in): 1/2  Min. Recessing Depth (mm): 100  Min. Recessing Depth (in): 3 ½  Light Distribution: Downlight  Weight (kg): 0.737  Weight (lbs): 1.61  Fixture Finish: SSR / BKV / CWI / CRY / HAB / UFT / ITA / RUA / FTG / MYG / LOD / PUS / FRO / FUP / KIA / POP / BLS / SPG / MEY / GOH / GUM / CHC /	Division: Architectural
Subcategory: Downlight  PHYSICAL  Shape: Rectangle  Length (im): 267  Length (in): 10 ½  Width (im): 35  Width (in): 1 ½  Height (in): 2 ¾  Ceiling Thickness (in): 1/2  Min. Recessing Depth (in): 100  Min. Recessing Depth (in): 3 ½  Light Distribution: Downlight  Weight (kg): 0.737  Weight (lbs): 1.61  Fixture Finish: SSR / BKV / CWI / CRY / HAB / UFT / ITA / RUA / FTG / MYG / LOD / PUS / FRO / FUP / KIA / POP / BLS / SPG / MEY / GOH / GUM / CHC /	Mounting Type: Trimless
PHYSICAL  Shape: Rectangle  Length (inn): 267  Length (in): 10 ½  Width (inn): 35  Width (in): 1 ½  Height (inn): 65  Height (in): 2 ¾  Ceiling Thickness (inn): 1/2  Min. Recessing Depth (inn): 100  Min. Recessing Depth (inn): 3 ½  Light Distribution: Downlight  Weight (kg): 0.737  Weight (lbs): 1.61  Fixture Finish: SSR / BKV / CWI / CRY / HAB / UFT / ITA / RUA / FTG / MYG / LOD / PUS / FRO / FUP / KIA / POP / BLS / SPG / MEY / GOH / GUM / CHC /	Mounting Location: Ceiling
Shape: Rectangle  Length (mm): 267  Length (in): 10 ½  Width (mm): 35  Width (in): 1 ½  Height (mm): 65  Height (in): 2 ¾  Ceiling Thickness (mm): 12.5  Ceiling Thickness (in): 1/2  Min. Recessing Depth (mm): 100  Min. Recessing Depth (in): 3 ½  Light Distribution: Downlight  Weight (kg): 0.737  Weight (lbs): 1.61  Fixture Finish: SSR / BKV / CWI / CRY / HAB / UFT / ITA / RUA / FTG / MYG / LOD / PUS / FRO / FUP / KIA / POP / BLS / SPG / MEY / GOH / GUM / CHC /	Subcategory: Downlight
Length (mm): 267  Length (in): 10 ½  Width (mm): 35  Width (in): 1 ¾  Height (mn): 65  Height (in): 2 ¾  Ceiling Thickness (mm): 12.5  Ceiling Thickness (in): 1/2  Min. Recessing Depth (mm): 100  Min. Recessing Depth (in): 3 ½  Light Distribution: Downlight  Weight (kg): 0.737  Weight (lbs): 1.61  Fixture Finish: SSR / BKV / CWI / CRY / HAB / UFT / ITA / RUA / FTG / MYG / LOD / PUS / FRO / FUP / KIA / POP / BLS / SPG / MEY / GOH / GUM / CHC /	PHYSICAL
Length (in): 10 ½  Width (mm): 35  Width (in): 1 ¾  Height (mn): 65  Height (in): 2 ¾  Ceiling Thickness (mm): 12.5  Ceiling Thickness (in): 1/2  Min. Recessing Depth (mm): 100  Min. Recessing Depth (in): 3 ⁴  Light Distribution: Downlight  Weight (kg): 0.737  Weight (lbs): 1.61  Fixture Finish: SSR / BKV / CWI / CRY / HAB / UFT / ITA / RUA / FTG / MYG / LOD / PUS / FRO / FUP / KIA / POP / BLS / SPG / MEY / GOH / GUM / CHC /	Shape: Rectangle
Width (mm): 35 Width (in): 1 $\frac{3}{8}$ Height (mm): 65 Height (in): 2 $\frac{9}{16}$ Ceiling Thickness (mm): 12.5 Ceiling Thickness (in): 1/2 Min. Recessing Depth (mm): 100 Min. Recessing Depth (in): 3 $\frac{15}{16}$ Light Distribution: Downlight Weight (kg): 0.737 Weight (lbs): 1.61 Fixture Finish: SSR / BKV / CWI / CRY / HAB / UFT / ITA / RUA / FTG / MYG / LOD / PUS / FRO / FUP / KIA / POP / BLS / SPG / MEY / GOH / GUM / CHC /	Length (mm): 267
Width (in): 1 $\frac{1}{8}$ Height (mm): 65  Height (in): 2 $\frac{9}{16}$ Ceiling Thickness (mm): 12.5  Ceiling Thickness (in): 1/2  Min. Recessing Depth (mm): 100  Min. Recessing Depth (in): 3 $\frac{15}{16}$ Light Distribution: Downlight  Weight (kg): 0.737  Weight (lbs): 1.61  Fixture Finish: SSR / BKV / CWI / CRY / HAB / UFT / ITA / RUA / FTG / MYG / LOD / PUS / FRO / FUP / KIA / POP / BLS / SPG / MEY / GOH / GUM / CHC /	Length (in): 10 ½
Height (mm): 65  Height (in): 2 $\frac{9}{1_{16}}$ Ceiling Thickness (mm): 12.5  Ceiling Thickness (in): 1/2  Min. Recessing Depth (mm): 100  Min. Recessing Depth (in): 3 $\frac{15}{1_{16}}$ Light Distribution: Downlight  Weight (kg): 0.737  Weight (lbs): 1.61  Fixture Finish: SSR / BKV / CWI / CRY / HAB / UFT / ITA / RUA / FTG / MYG / LOD / PUS / FRO / FUP / KIA / POP / BLS / SPG / MEY / GOH / GUM / CHC /	Width (mm): 35
Height (in): 2 % <sub>16</sub> Ceiling Thickness (mm): 12.5  Ceiling Thickness (in): 1/2  Min. Recessing Depth (mm): 100  Min. Recessing Depth (in): 3 ½ <sub>16</sub> Light Distribution: Downlight  Weight (kg): 0.737  Weight (lbs): 1.61  Fixture Finish: SSR / BKV / CWI / CRY / HAB / UFT / ITA / RUA / FTG / MYG / LOD / PUS / FRO / FUP / KIA / POP / BLS / SPG / MEY / GOH / GUM / CHC /	Width (in): 1 3/8
Ceiling Thickness (mm): 12.5 Ceiling Thickness (in): 1/2 Min. Recessing Depth (mm): 100 Min. Recessing Depth (in): 3 15/16 Light Distribution: Downlight Weight (kg): 0.737 Weight (lbs): 1.61 Fixture Finish: SSR / BKV / CWI / CRY / HAB / UFT / ITA / RUA / FTG / MYG / LOD / PUS / FRO / FUP / KIA / POP / BLS / SPG / MEY / GOH / GUM / CHC /	Height (mm): 65
Ceiling Thickness (in): 1/2  Min. Recessing Depth (mm): 100  Min. Recessing Depth (in): 3 15/16  Light Distribution: Downlight  Weight (kg): 0.737  Weight (lbs): 1.61  Fixture Finish: SSR / BKV / CWI / CRY / HAB / UFT / ITA / RUA / FTG / MYG / LOD / PUS / FRO / FUP / KIA / POP / BLS / SPG / MEY / GOH / GUM / CHC /	Height (in): $2\frac{9}{16}$
Min. Recessing Depth (mm): 100  Min. Recessing Depth (in): 3 15/16  Light Distribution: Downlight  Weight (kg): 0.737  Weight (lbs): 1.61  Fixture Finish: SSR / BKV / CWI / CRY / HAB / UFT / ITA / RUA / FTG / MYG / LOD / PUS / FRO / FUP / KIA / POP / BLS / SPG / MEY / GOH / GUM / CHC /	Ceiling Thickness (mm): 12.5
Min. Recessing Depth (in): 3 15/16 Light Distribution: Downlight Weight (kg): 0.737 Weight (lbs): 1.61 Fixture Finish: SSR / BKV / CWI / CRY / HAB / UFT / ITA / RUA / FTG / MYG / LOD / PUS / FRO / FUP / KIA / POP / BLS / SPG / MEY / GOH / GUM / CHC /	Ceiling Thickness (in): 1/2
Light Distribution: Downlight  Weight (kg): 0.737  Weight (lbs): 1.61  Fixture Finish: SSR / BKV / CWI / CRY / HAB / UFT / ITA / RUA / FTG / MYG / LOD / PUS / FRO / FUP / KIA / POP / BLS / SPG / MEY / GOH / GUM / CHC /	Min. Recessing Depth (mm): 100
Weight (kg): 0.737 Weight (lbs): 1.61 Fixture Finish: SSR / BKV / CWI / CRY / HAB / UFT / ITA / RUA / FTG / MYG / LOD / PUS / FRO / FUP / KIA / POP / BLS / SPG / MEY / GOH / GUM / CHC /	Min. Recessing Depth (in): 3 15/16
Weight (lbs): 1.61 Fixture Finish: SSR / BKV / CWI / CRY / HAB / UFT / ITA / RUA / FTG / MYG / LOD / PUS / FRO / FUP / KIA / POP / BLS / SPG / MEY / GOH / GUM / CHC /	Light Distribution: Downlight
Fixture Finish: SSR / BKV / CWI / CRY / HAB / UFT / ITA / RUA / FTG / MYG / LOD / PUS / FRO / FUP / KIA / POP / BLS / SPG / MEY / GOH / GUM / CHC /	Weight (kg): 0.737
LOD / PUS / FRO / FUP / KIA / POP / BLS / SPG / MEY / GOH / GUM / CHC /	Weight (lbs): 1.61
COM / ADZ / IAC / ODD / MOC / DOD	Fixture Finish: SSR/BKV/CWI/CRY/HAB/UFT/ITA/RUA/FTG/MYG/LOD/PUS/FRO/FUP/KIA/POP/BLS/SPG/MEY/GOH/GUM/CHC/

COM / ABZ / JAG / OBR / MOS / ROR

Holder Finish: WHI / BLK

Fixture Material: Aluminum Die Cast

Cut-out Measurements: 273mm / 10 3/4" x 42mm / 15/8"

Upon Request: Unique Ceiling Thickness

### **ELECTRICAL**

Lamp Type: LED (Zhaga Standard) Input Wattage (W): 27 Total Output Wattage (W): 25.9 Dimming: Tri-Mode (Non-Dimming and Phase Dimming (120Vac only) and 0-10V Dimming) Driver Included: No Driver Location: Remote Driver Type: Constant Current - Universal Driver Class: Class 2 Input Voltage (V): 120 - 277 Constant Current (MA): 1050

### LED

Number of LEDs: 8

Color Temperature (°K): 2700 / 3000 / 3500 / 4000

Max. Delivered Lumen (lm): MAX. 1561 / 1685 / 1721 / 1756 Nominal Lumen (lm): MAX. 1760 / 1900 / 1940 / 1980

Lamp Life (hrs): 50000

**Upon Request: Special Color Temperature** 

Reflector°: 8 / 14 / 34

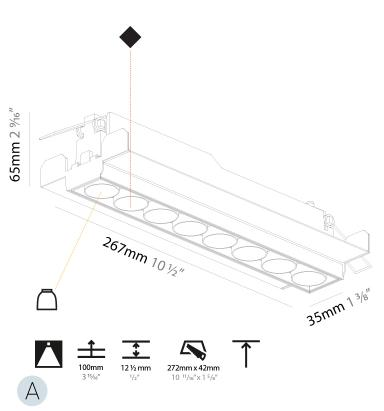
Upon Request: Special Beam Angles

### **RATINGS AND CERTIFICATIONS**

Sertified By: CSA Sertified to JUL and CSA Standards www.zaneen.com

PROJECT TYPE SPECIFIER QUANTITY DATE





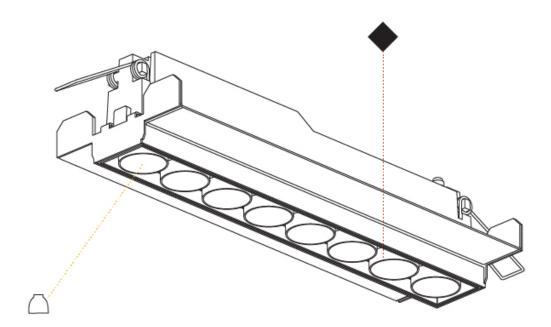
Page 3/16



# **MAGIQ 8 CELL KORONA TRIMLESS**

A35136-

PROJECT
ТҮРЕ
SPECIFIER
QUANTITY
DATE





# **ZANEEN**<sub>®</sub>

# **MAGIQ 4 CELL TRIMLESS**

A35498				
base number	Color	Finish	Reflector	
	Tarana a sanda a san	0-4:	0 - 4:	

1.To build a product code in our configurator select the specify button on the base model # product page

2. To build a manual product code on this datasheet choose from the options listed below in blue font and add the suffix to the base model #

### **GENERAL**

Series: Magiq	
Subseries: Magiq 4 Cell	
Brand: Prolicht	
Division: Architectural	
Mounting Type: Trimless	
Mounting Location: Ceiling	
Subcategory: Downlight	

Brand: Prolicht
Division: Architectural
Mounting Type: Trimless
Mounting Location: Ceiling
Subcategory: Downlight
PHYSICAL
Shape: Rectangle
Length (mm): 135
Length (in): 5 $\frac{5}{16}$
Width (mm): 35
Width (in): 1 <sup>3</sup> / <sub>8</sub>
Height (mm): 65
Height (in): 2 % 16
Ceiling Thickness (mm): 12.5
Ceiling Thickness (in): 1/2
Min. Recessing Depth (mm): 100
Min. Recessing Depth (in): 3 15/16
Light Distribution: Downlight
Weight (kg): 0.403
Weight (lbs): 0.89
Fixture Finish: BLK / WHI
Fixture Material: Aluminum Die Cast
Cut-out Measurements: 142mm / 5 9/16" x 42mm / 1 5/8"
Upon Request: Unique Ceiling Thickness

ELECTRICAL
Lamp Type: LED (Zhaga Standard)
Input Wattage (W): 14.3
Total Output Wattage (W): 13.3
Dimming: Tri-Mode (Non-Dimming and Phase Dimming (120Vac only) and 0-10V Dimming)
Driver Included: No
Driver Location: Recessed Housing
Driver Type: Constant Current - Universal
Driver Class: Class 2
Housing: See components
Input Voltage (V): 120 - 277
Constant Current (MA): 1050

### LED

Number of LEDs: 4	
Color Temperature (°K): 2700 / 3000 / 3500 / 4000	
Max. Delivered Lumen (lm): 750 / 850 / 862 / 880	
CRI: >90 CRI	

### OPTICAL

Reflector°: 8 / 18 / 34

Lamp Life (hrs): 50000

Upon Request: Special Beam Angles


Upon Request: Special Color Temperature

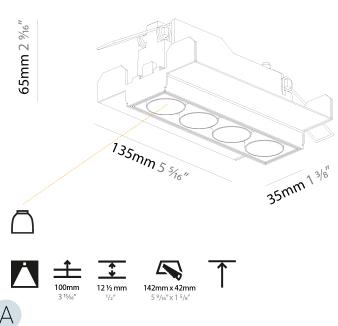
### RATINGS AND CERTIFICATIONS

Certified By: CSA Certified to UL and CSA Standards

IP rating: IP20

PROJECT TYPE SPECIFIER QUANTITY DATE







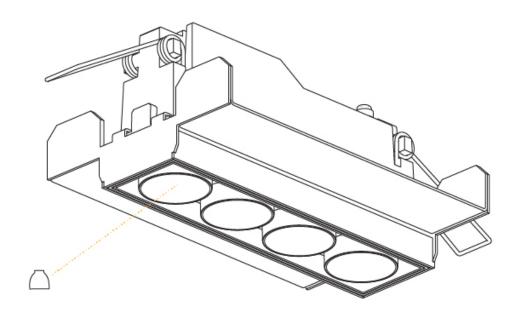
Page 5/16



# **MAGIQ 4 CELL TRIMLESS**

A35498-

PROJECT	
ТУРЕ	
SPECIFIER	
QUANTITY	
DATE	





# **ZANEEN**®

## **MAGIQ 2 CELL KORONA TRIMLESS**

A35569		-	-	-
base number	Color	Finishes	Finish	Reflector
	Temperature	(Diamond)	Ontions	Ontions

1.To build a product code in our configurator select the specify button on the base model # product page

2. To build a manual product code on this datasheet choose from the options listed below in blue font and add the suffix to the base model #

#### **GENERAL**

Series: Magiq	
Subseries: Magiq 2 Cell Korona	
Brand: Prolicht	
Division: Architectural	
Mounting Type: Trimless	
Mounting Location: Ceiling	
Subcategory: Downlight	

Division: Architectural
Mounting Type: Trimless
Mounting Location: Ceiling
Subcategory: Downlight
PHYSICAL
Shape: Rectangle
Length (mm): 70
Length (in): $2\frac{3}{4}$
Width (mm): 35
Width (in): 1 3/8
Height (mm): 65
Height (in): 2 % 16
Ceiling Thickness (mm): 12.5
Ceiling Thickness (in): 1/2
Min. Recessing Depth (mm): 100
Min. Recessing Depth (in): 3 <sup>15</sup> / <sub>16</sub>
Light Distribution: Direct
Weight (kg): 0.246
Weight (lbs): 0.54
Fixture Finish: SSR / BKV / CWI / CRY / HAB / UFT / ITA / RUA / FTG / MYG / LOD / PUS / FRO / FUP / KIA / POP / BLS / SPG / MEY / GOH / GUM / CHC /

COM / ABZ / JAG / OBR / MOS / ROR

Holder Finish: WHI / BLK

Fixture Material: Aluminum Die Cast

Cut-out Measurements: 82mm / 3 1/4" x 42mm / 1 5/8"

Upon Request: Unique Ceiling Thickness

### **ELECTRICAL**

Lamp Type: LED (Zhaga Standard) Input Wattage (W): 7.7 Total Output Wattage (W): 6.6 Dimming: Tri-Mode (Non-Dimming and Phase Dimming (120Vac only) and 0-10V Dimming) Driver Included: No Driver Location: Remote Driver Type: Constant Current - Universal Driver Class: Class 2 Input Voltage (V): 120 - 277 Constant Current (MA): 1050

### LED

Number of LEDs: 2

Color Temperature (°K): 2700 / 3000 / 3500 / 4000 Max. Delivered Lumen (lm): 319 / 348 / 356 / 363 Nominal Lumen (lm): 440 / 480 / 490 / 500 Lamp Life (hrs): 50000

Reflector°: 8 / 18 / 34


Upon Request: Special Beam Angles

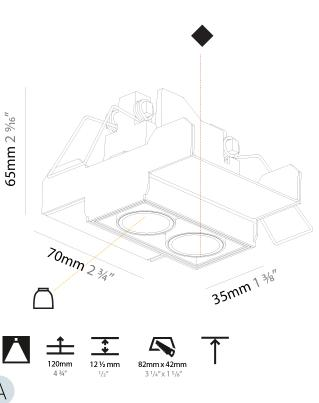
Upon Request: Special Color Temperature

### **RATINGS AND CERTIFICATIONS**

Sertified By: CSA Sertified to JUL and CSA Standards www.zaneen.com

PROJECT	
TYPE	
SPECIFIER	
QUANTITY	
DATE	





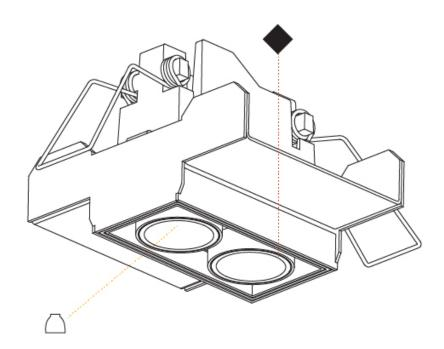
Page 7/16



# **MAGIQ 2 CELL KORONA TRIMLESS**

A35569-

PROJECT		
TYPE		
SPECIFIER		
QUANTITY		
DATE		





# ZANEEN

### **MAGIQ 2X2 CELL KORONA TRIMLESS**

base number Color	Finish	Finishes (Diamond)	Reflector	•

1.To build a product code in our configurator select the specify button on the base model # product page

2. To build a manual product code on this datasheet choose from the options listed below in blue font and add the suffix to the base model #

### **GENERAL**

Series: Magiq	
Subseries: Magiq 2x2 Cell Korona	
Brand: Prolicht	
Division: Architectural	
Mounting Type: Trimless	
Mounting Location: Ceiling	
Subcategory: Downlight	

vision: Architectural	
unting Type: Trimless	
unting Location: Ceiling	
bcategory: Downlight	
YSICAL	
ape: Rectangle	
ngth (mm): 70	
ngth (in): 2 <sup>3</sup> / <sub>4</sub>	
dth (mm): 70	
dth (in): 2 ¾	
ight (mm): 65	
ight (in): 2 % <sub>16</sub>	
iling Thickness (mm): 12.5	
iling Thickness (in): 1/2	
n. Recessing Depth (mm): 100	
n. Recessing Depth (in): 3 15/16	
ht Distribution: Downlight	
ight (kg): 0.437	
ight (lbs): 0.96	
ture Finish: SSR / BKV / CWI / CRY / HAB / UFT / ITA / RUA / FTG / MYG	

LOD / PUS / FRO / FUP / KIA / POP / BLS / SPG / MEY / GOH / GUM / CHC / COM / ABZ / JAG / OBR / MOS / ROR

Fixture Material: Aluminum Die Cast

Cut-out Measurements: 82mm/ 3 1/4" x 42mm / 1 5/8"

Upon Request: Unique Ceiling Thickness

### **ELECTRICAL**

Lamp Type: LED (Zhaga Standard)

Input Wattage (W): 18

Total Output Wattage (W): 16.4

Dimming: Tri-Mode (Non-Dimming and Phase Dimming (120Vac only)

and 0-10V Dimming)

Driver Included: No

Driver Location: Recessed Housing

Driver Type: Constant Current - Universal

Driver Class: Class 2

Housing: See components

Input Voltage (V): 120 - 277

Constant Current (MA): 1050

LED

Number of LEDs: 4

Color Temperature (°K): 2700 / 3000 / 3500 / 4000

Max. Delivered Lumen (lm): Max. 887

CRI: >90 CRI

Lamp Life (hrs): 50000

Upon Request: Special Color Temperature

Reflector°: 8 / 18 / 34


Upon Request: Special Beam Angles

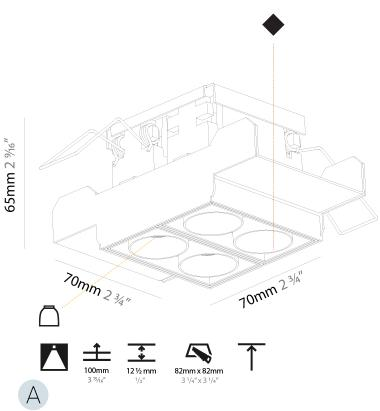
**RATINGS AND CERTIFICATIONS** 

Certified By: CSA Certified to UL and CSA Standards

19 rating: 1920. © 2024, T 1800-388-3382, F 416-247-9319, www.zaneen.com

PROJECT TYPE SPECIFIER QUANTITY DATE





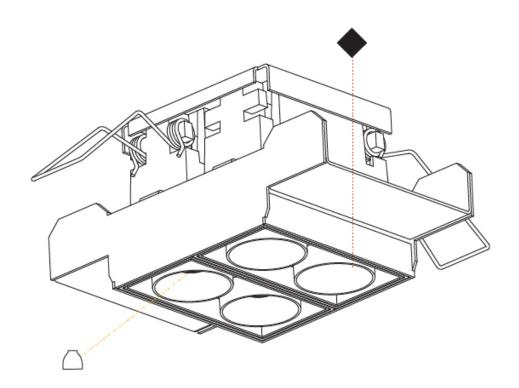
Page 9/16



# **MAGIQ 2X2 CELL KORONA TRIMLESS**

A35572-

PROJECT
ГҮРЕ
SPECIFIER
QUANTITY
DATE





# ZANEEN<sub>®</sub>

# **MAGIQ 2 CELL TRIMLESS**

Λa	5	61	6-
<b>A</b> .3		DТ	. D-

base number

1.To build a product code i	n our cor	nfigurator	select the	e specify	button (	on
the base model # product إ	oage					

2. To build a manual product code on this datasheet choose from the options listed below in blue font and add the suffix to the base model #

### **GENERAL**

Series: Magiq	
Subseries: Magiq 2 Cell	
Brand: Prolicht	
Division: Architectural	
Mounting Type: Trimless	
Mounting Location: Ceiling	
Subcategory: Downlight	

=
Division: Architectural
Mounting Type: Trimless
Mounting Location: Ceiling
Subcategory: Downlight
PHYSICAL
Shape: Rectangle
Length (mm): 70
Length (in): 2 <sup>3</sup> / <sub>4</sub>
Width (mm): 35
Width (in): 1 3/8
Height (mm): 65
Height (in): 2 % 16
Ceiling Thickness (mm): 12.5
Ceiling Thickness (in): 1/2
Min. Recessing Depth (mm): 100
Min. Recessing Depth (in): 3 15/16
Light Distribution: Downlight
Weight (kg): 0.241
Weight (lbs): 0.53
Fixture Finish: BLK / WHI
Fixture Material: Aluminum Die Cast
Cut-out Measurements: 82mm/ 3 1/4" x 42mm / 1 5/8"
Upon Request: Unique Ceiling Thickness

### **ELECTRICAL**

Lamp Type: LED (Zhaga Standard)
Input Wattage (W): 9
Total Output Wattage (W): 8.2
Dimming: Tri-Mode (Non-Dimming and Phase Dimming (120Vac only) and 0-10V Dimming)
Driver Included: No
Driver Location: Remote
Driver Type: Constant Current - Universal
Driver Class: Class 2
Input Voltage (V): 120 - 277
Constant Current (MA): 1050

### LED

Number of LEDs: 2 Color Temperature (°K): 2700 / 3000 / 3500 / 4000 Max. Delivered Lumen (lm): 314 / 342 / 350 / 357 Nominal Lumen (lm): 440 / 480 / 490 / 500 CRI: >90 CRI Lamp Life (hrs): 50000 Upon Request: Special Color Temperature

### OPTICAL

Reflector°: 8 / 18 / 34 Upon Request: Special Beam Angles

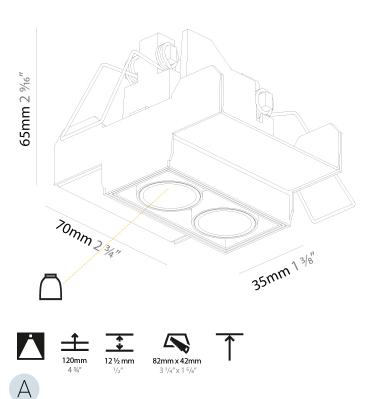
### RATINGS AND CERTIFICATIONS

Certified By: CSA Certified to UL and CSA Standards

IP rating: IP20

PROJECT TYPE SPECIFIER QUANTITY DATE





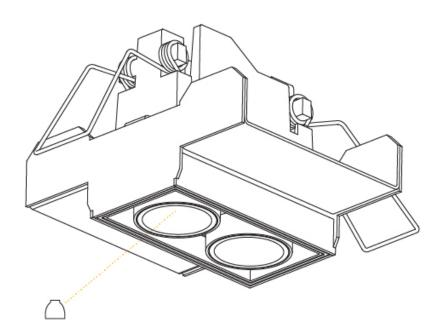
Page 11/16



# **MAGIQ 2 CELL TRIMLESS**

A35616-

PROJECT	
ТҮРЕ	_
SPECIFIER	_
QUANTITY	_
DATE	_





# **ZANEEN**®

## **MAGIQ 2X2 CELL TRIMLESS**

base number

Temperature Options

1.To build a product code in our configurator select the specify button on the base model # product page

2. To build a manual product code on this datasheet choose from the options listed below in blue font and add the suffix to the base model #

### **GENERAL**

Series: Magiq	
Subseries: Magiq 2x2 Cell	
Brand: Prolicht	
Division: Architectural	
Mounting Type: Trimless	
Mounting Location: Ceiling	
Subsatagon: Downlight	

Diana. Fronchi
Division: Architectural
Mounting Type: Trimless
Mounting Location: Ceiling
Subcategory: Downlight
PHYSICAL
Shape: Square
Length (mm): 70
Length (in): 2 <sup>3</sup> / <sub>4</sub>
Width (mm): 70
Width (in): 2 <sup>3</sup> / <sub>4</sub>
Height (mm): 65
Height (in): 2 % 16
Ceiling Thickness (mm): 12.5
Ceiling Thickness (in): 1/2
Min. Recessing Depth (mm): 100
Min. Recessing Depth (in): 3 15/16
Light Distribution: Downlight
Weight (kg): 0.428
Weight (lbs): 0.94
Fixture Finish: BLK / WHI
Fixture Material: Aluminum Die Cast
Cut-out Measurements: 82mm/ 3 1/4" x 42mm / 1 5/8"
Upon Request: Unique Ceiling Thickness

### ELECTRICAL

LLECTRICAL
Lamp Type: LED (Zhaga Standard)
Input Wattage (W): 14.3
Total Output Wattage (W): 13.2
Dimming: Tri-Mode (Non-Dimming and Phase Dimming (120Vac only) and 0-10V Dimming)
Driver Included: No
Driver Location: Recessed Housing
Driver Type: Constant Current - Universal
Driver Class: Class 2
Housing: See components
Input Voltage (V): 120 - 277
Constant Current (MA): 1050

### LED

Number of LEDs: 4

Color Temperature (°K): 2700 / 3000 / 3500 / 4000

Max. Delivered Lumen (lm): 780 / 830 / 833 / 850 CRI: >90 CRI

Lamp Life (hrs): 50000

Upon Request: Special Color Temperature

OPTICAL

Reflector°: 10 / 20 / 40


Upon Request: Special Beam Angles

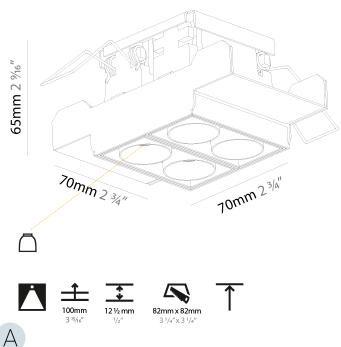
**RATINGS AND CERTIFICATIONS** 

Certified By: CSA Certified to UL and CSA Standards

IP rating: IP20

PROJECT TYPE SPECIFIER QUANTITY DATE



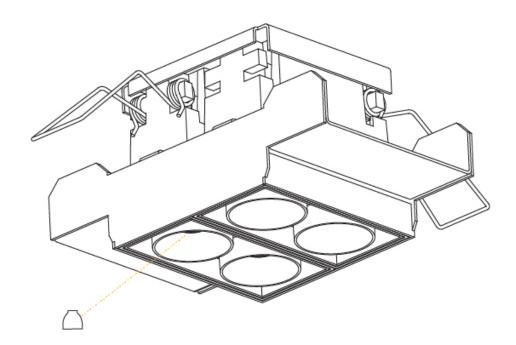




# **MAGIQ 2X2 CELL TRIMLESS**

A35618-

PROJECT	
ТУРЕ	
SPECIFIER	
QUANTITY	
DATE	







### **MAGIQ**

**COLOR FINISH CHART** 

# PROJECT TYPE SPECIFIER QUANTITY DATE

### **Fixture Finish**



### Holder Finish







# **MAGIQ**

	PROJECT
	TYPE
	SPECIFIER
	QUANTITY
	DATE

### **LEGEND**

F		_			special LED (upon request) RGR_RGRW_tunable
<u></u>	floor-mounted	¥	pivotable	*	special LED (upon request) RGB, RGBW, tunable, gold+, meat+, art+, fashion+
7	wall and ceiling: recessed and surface mounted	S	rotating	0	warm dim / natural dimming LED
$\uparrow$	ceiling-mounted and wall-mounted	Œ	illuminate tilted	0	rechargeable battery powered
$\rightarrow$	wall-mounted	I	color of suspension cable		fixture with natural vivid LED (upon request)
Y	omni-directional light distribution	<b>←</b>	length of suspension cable	CRI	color rendering index
À	direct light distribution		reflector degree selection	<b>℃</b> K	color temperature
X	direct/indirect light distribution	s s	super spot	LM	lumen (luminous flux)
Y	indirect light distribution	*	lens	₩	efficacy (lumens per watt)
	asymmetric light distribution	8	lens pack	UGR	Unified Glare Rating (UGR) range from 5-40
Ā	aura light distribution	0	shine ring	*	marine grade (AISI 316 stainless steel)
R	round wall or ceiling cut-out	0	integrated shine ring with diffuser	30	walk on
Z)	square wall or ceiling cut-out	Ġ	free individual colors 01-29	<b>②</b>	drive on
4	the supplied jig specifies the cutout dimensions	6	individual colors: 00 (free of charge), 01-25 (extra charge)	DSC	Dark Sky Compliance
<b>□+</b> *	minimum distance (meters) lamp - object	<b>♦</b>	luminaire part to be colored (F1)	Ġ	Americans with Disabilities Act (less than 4" off the wall located between 27"-84" from floor)
$\hat{\pm}$	recessed depth	lack	luminaire part to be colored (F2)		lamp protected against explosion
<b>1</b>	ceiling thickness in mm		luminaire part to be colored (F3)		blown glass using traditional methods by master glass blower
1	ceiling thickness selection		luminaire part to be colored (F4)	<b>●</b> ®	acoustic material
	dimmable DP (phase), DV (0-10V), DD (dali), DS (step-dim)	•	luminaire part to be colored (F5)		protection class I, protection insulation
<b>₩</b>	included or excluded LED driver/transformer/ control gear	•	color of 3-circuit adaptor		protection class II, protection insulation
8	separately switchable	$\odot$	indirect diffuser		ETL Certified to UL and CSA Standards
<b>9</b>	sensor	O	direct diffuser	շ <b>(</b> Մ) սո	UL Certified to UL and CSA Standards
	remote control	$\oplus$	ball-proof (upon request)	<b>(II</b> )	CSA Certified to UL and CSA Standards
9	available upon request	0	accessory	<b>Z</b>	Certified for North American Standards

### **IP RATING**

IP20	protected against ingress of solid bodies greater than 12.5mm (finger)
IP33	protected against ingress of solid bodies greater than 2.5mm protected against sprays of water up to 60 degrees from the vertical (rain)
IP40	protected against ingress of solid bodies greater than 1mm (wire) no protection against the ingress of moisture
IP43	protected against ingress of solid bodies greater than 1mm (wire) protected against sprays of water up to 60 degrees from the vertical (rain)
IP44	protected against ingress of solid bodies greater than 1mm (wire) protected against water splashed from all directions
IP54	protected against limited ingress of dust (wet rooms/covered outdoor areas) protected against water splashed from all directions
IP65	protected against ingress of dust protected against jets of water
IP66	protected against ingress of dust protected against powerful jets of water or heavy seas
IP67	protected against ingress of dust protected against immersion of water between 15cm - 1m for 30 minutes
IP68	protected against ingress of dust protected against immersion of water under pressure for long periods

### **IK RATING**

above the surface)

IK02	above the surface)
IK03	protected against 0.35 joules impact (equivalent to 0.25kg mass dropped from 140mm above the surface)
IK04	protected against 0.5 joules impact (equivalent to 0.25kg mass dropped from 200mm above the surface) $$
IK05	protected against 0.7 joules impact (equivalent to 0.25kg mass dropped from 280mm above the surface)
IKO6	protected against 1 joules impact (equivalent to 0.25kg mass dropped from 400mm above the surface)
IK07	protected against 2 joules impact (equivalent to 0.5kg mass dropped from 400mm above the surface) $$
IK08	protected against 5 joules impact (equivalent to 1.7kg mass dropped from 300mm above the surface) $$
IK09	protected against 10 joules impact (equivalent to 5.0kg mass dropped from 200mm above the surface)

protected against 20 joules impact (equivalent to 5.0kg mass dropped from 400mm above the surface)

protected against 0.14 joules impact (equivalent to 0.25kg mass dropped from 56mm

protected against 0.2 joules impact (equivalent to 0.25kg mass dropped from 80mm